

GAT MONTHLY MEMBERSHIP PROGRESS REPORT

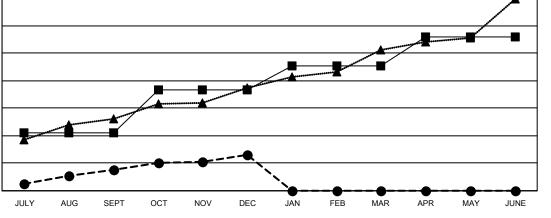
Multiple District 321

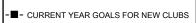
Results as of: 12/31/2022

LOCATION: INDIA

Clubs				Members			
RESULTS FOR 2022-2023				RESULTS FOR 2022-2023			
QUARTER	NEW CLUB GOAL	NEW CLUBS	DROPPED CLUBS	QUARTER	MEMBER GROWTH NET GOAL	MEMBER GROWTH ACTUAL	DROPPED MEMBERS ACTUAL (including transfers)
JULY/AUG/SEPT	42	15	8	JULY/AUG/SE	PT 480	1,337	845
OCT/NOV/DEC	31	11	36	OCT/NOV/DEC	c 370	938	1,647
JAN/FEB/MAR	18	0	0	JAN/FEB/MAR	235	0	0
APR/MAY/JUNE	21	0	0	APR/MAY/JUN	IE 165	0	0



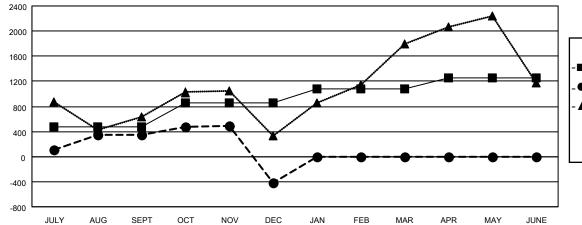




CURRENT YEAR ACTUAL NEW CLUBS

▲ - LAST YEAR ACTUAL NEW CLUBS

GOALS AND ACTUAL MEMBERS CUMULATIVE





MEMBER GROWTH ACTUAL

▲ - LAST YEAR MEMBERSHIP ACTUAL

DROPPED CLUBS: 44		363 CLUBS OF 1156 ADDED 1 OR MORE NEW MEMBERS	GENDER DISTRIBUTION		
		MORE NEW MEMBERS	MALE	21,684 (67.52%)	
			FEMALE	10,419 (32.44%)	
DROPPED MEMBERS			NON BINARY	0 (0.00%)	
DECEASED	45		PREFER NOT TO ANSWER	13 (0.04%)	
CLUB CANCELLED	612		TOTAL FAMILY UNIT MEMBERS	20,000	
OTHER	1,835	CLICK HERE FOR CUMULATIVE	TOTAL PAINILT UNIT MEMBERS	20,000	
TOTAL	2,492	MEMBERSHIP DATA	FAMILY MEMBERS PAYING HAL DUES	F 12,331	